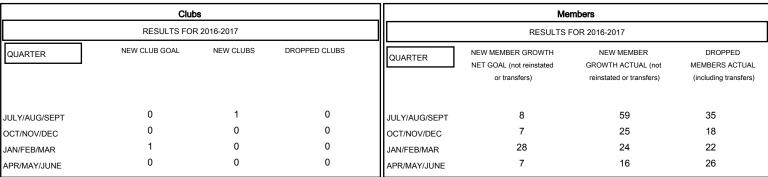


MONTHLY MEMBERSHIP PROGRESS REPORT

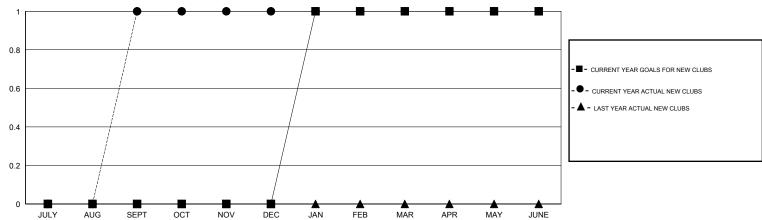
District 22 A

Results as of: 6/30/2017

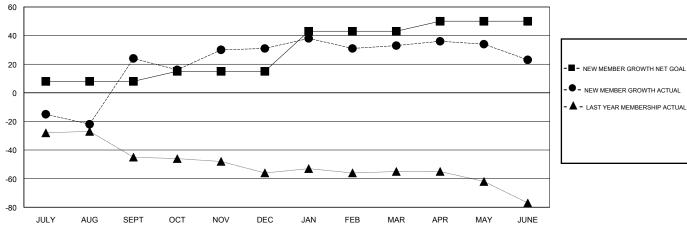








GOALS AND ACTUAL MEMBERS CUMULATIVE



JULY	AUG SEP	1 001	NOV	DEC	JAN	FEB	IVIAR	APR	MAY JUNE	i		
DROPPED CLUBS: 0				22 CLUBS OF 30 ADDED 1 OR MORE NEW MEMBERS				GENDER DISTRIBUTION MALE 550 (65.55%)				
DROPPED MEMBI	<u> </u>								FEMALE		289 (34.45%)	
DECEASED		2	24	CLICK HER	E FOR CU	FOR CUMULATIVE			TOTAL FAMILY	TOTAL FAMILY UNIT MEMBERS		
OTHER		7	0 76	MEMBERSHIP DATA			FAMILY MEMBERS PAYING HALF			76		
TOTAL		10	00									